Limit switch boxes SRBC





*

Festo Core Range Solves the majority of your automation tasks

Worldwide: Simply good: Fast: Quickest delivery – wherever, whenever Expected high Festo quality Easy and fast to select With the Festo Core Range, we have selected the most important products and functions from our broad product catalogue, and added the quickest delivery. The Core Range offers you the best value for your automation tasks.

Just look for the star!

Key features and product range overview

Function

Limit switch boxes SRBC are used for electrical feedback and control of the position of process valves actuated using pneumatic quarter turn actuators. They can be mounted quickly and easily on quarter turn actuators with a port pattern to

Innovative

- Pre-assembled mounting adapter for ease of installation
- Trip cams can be set easily without additional tools
- Sturdy, corrosion-resistant design, ideal for use in harsh ambient conditions
- Clearly visible 3D position indicator allows rapid detection of the current position of the quarter turn actuator

Product range overview

Flexible

- Weather-tight housing also for use in outdoor applications
- Mechanical, inductive or magnetic switch variants for virtually all areas of application
- Intrinsically safe variants for use in potentially explosive areas
- Two cable inputs for common power supply for the limit switch box and solenoid valve as standard

VDI/VDE 3845 using mounting adapters. The sturdy design of the limit switch box SRBC is ideal for the harsh conditions in process automation.

Design

- Sturdy aluminium housing with two cable inputs M20x1.5
- Captive stainless steel screws on the housing cover
- Pre-assembled stainless steel mounting adapter 80x30 H20 for ease of mounting on standard actuators to VDI/VDE 3845
- Cable connector and blanking plug included in the scope of delivery

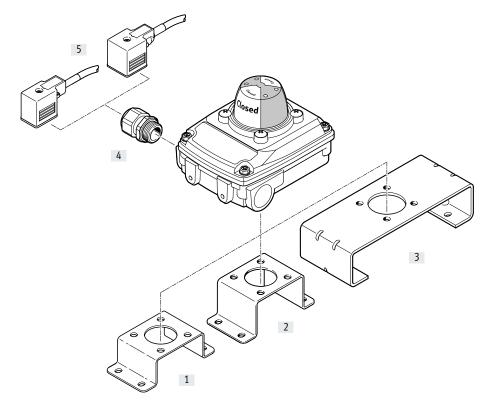
- 3D OPEN/CLOSED position indicator
- Mechanical, inductive or magnetic
- switch variants
- Number of switches: 2
- IP67, NEMA 4/4x
- cCSAus Listed, General Purpose
- ATEX ia version
- SIL 2 to IEC 61508





Measuring principle	Туре	Operating voltage range	Switching output	Switching element function
Electromechanical	SRBCMW-22A-1W-	0250 V AC 030 V DC	Contacting	Toggle switch, single-pole (SPDT)
Magnetic reed	SRBCR-2A-1W-	0120 V AC 0175 V DC	Contacting	Toggle switch, single-pole (SPDT)
Inductive	SRBCN-20N-ZC-	8.2 V DC	NAMUR	N/C
Inductive	SRBCN-20N-ZCEX6	8.2 V DC	NAMUR	N/C
Inductive	SRBCN-1-P-	1030 V DC	PNP	N/O
Inductive	SRBCN-1-N-	1030 V DC	NPN	N/O
Inductive	SRBCN-1-ZU-	560 V DC	Contactless, 2-wire	N/O

Peripherals overview



Acce	ssories	Description	→ Page
[1]	Mounting adapter DARQ-K-X1-A1-F05-20-R1	 Mounting adapter for mounting limit switch boxes on quarter turn actuators with hole pattern 30x80 mm, shaft height 20 mm Included in the scope of delivery of the limit switch box and pre-assembled 	15
[2]	Mounting adapter DARQ-K-X1-A1-F05-30-R1	 Mounting adapter for mounting limit switch boxes on quarter turn actuators with hole pattern 30x80 mm, shaft height 30 mm Can be ordered separately as an accessory 	15
[3]	Mounting adapter DARQ-K-X1-A2-F05-30-R1	 Mounting adapter for mounting limit switch boxes on quarter turn actuators with hole pattern 30x130 mm, shaft height 30 mm Can be ordered separately as an accessory 	15
[4]	Cable connector NETC-P-M20	 Polymer cable connector M20x1.5 included in the scope of delivery of the limit switch box Other cable connectors can be ordered separately as an accessory 	15
[5]	Connecting cables NEBV	 For valve connection for limit switch boxes with terminal rail connection Can be ordered separately as an accessory 	15

Limit switch boxes SRBC

Type codes SRBC

001	Series	007	Nominal operating voltage
SRBC	Limit switch attachment	20N	8.2 V DC (Namur)
		1	24 V DC
002	Design type	2A	110 V AC/50-60 Hz
C	Sensor box	22A	250 V AC
003	Mechanical interface	008	Electrical output 1
A3	Mounting bridge, hole pattern 30 x 80 mm, shaft height 20 mm	N	NPN
		Р	PNP
004	Display type	1W	1-pin toggle switch
YR	Position indicator yellow/red	ZC	2-wire N/C contact
0.05	· · ·	ZU	2-wire N/O contact
005 90	Measuring range 0 90°	009	Electrical connection
006	Sensor principle	C2	Screw terminal
MW	Floating contact, changeover contact	010	Cable connector
N	Proximity sensor, inductive	P20	M20x1.5, polymer
R	With contacts (reed)	011	EU certification
		011	
			None
		EX4	II 2GD

- Measuring principle: Electromagnetic or magnetic reed
- Switching element function: Toggle switch, single-pole (SPDT)
- For DC and AC voltage
- Pre-assembled mounting adapter 80x30 mm, height 20 mm
- Cable connector and blanking plug included in the scope of delivery



General technical data

Type SRBC	-MW	-R
Setting range for angular detection [°]	090	
Position indicator	Yellow/red	
Housing colour	Grey	
Connection for positioner and position	VDI/VDE 3845 size AA 1	
sensor conforms to standard		
Mounting position	Any	
Type of mounting	On flange to ISO 5211	
	With mounting bracket	

Electrical characteristic data

Type SRBC		-MW	-R
Measuring principle		Mechanical/electrical	Magnetic reed
Switching output		Contacting	
Switching element function		Toggle switch, single-pole	
Operating voltage range AC	[V]	0 250	0120
Max. output current AC	[A]	3	0.18
Operating voltage range DC	[V]	030	0175
Max. output current DC	[A]	3	0.25

Electromechanics

Lieuromechanics			
Type SRBC	-MW	-R	
Cable connector	M20x1.5		
Permissible cable diameter [mm]	5 13		
Electrical connection	10-pin		
	Screw terminal		
Nominal conductor cross section that can [mm ²]	0.25 2.5		
be connected			
Material			
Cable connector	PA		
Blanking plug	PA		

Operating and environmental conditions

Operating and environmental cond	litions			
Ambient temperature	[°C]	-20 +80		
Storage temperature	[°C]	-20 +50		
Degree of protection		IP67		
		NEMA 4/4X		
Shock resistance		Shock test with severity level 2 to FN 942017-5 and EN 60068-2-27		
Vibration resistance		Transport application test with severity level 2 to FN 942017-4 and EN 60068-2-6		
Pollution degree		3		
CE marking (see declaration of		To EU Low Voltage Directive		
conformity) ¹⁾		To EU RoHS Directive		
KC mark		KCEMC		
Certification		c CSA us (OL)		
Safety Integrity Level (SIL)		SIL 2		

1) Additional information: www.festo.com/catalogue/... → Support/Downloads.

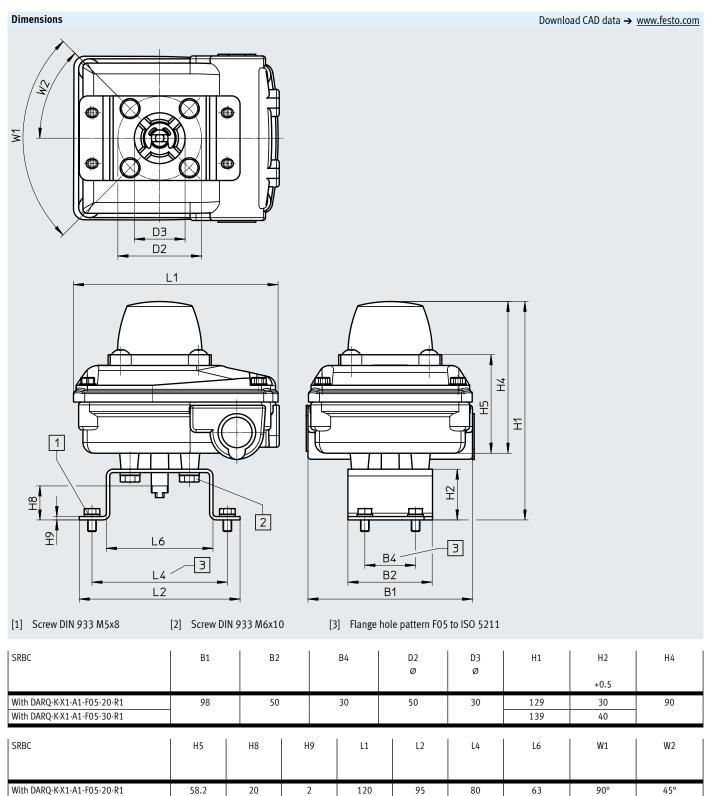
Materials

Materials	
Housing	Die-cast aluminium
Cover cap	PC
Mounting bracket	High-alloy stainless steel
Shaft	
Circlip	
Disc	
Screws	
Seals	NBR
Pointer	PC
Note on materials	RoHS-compliant
	Contains paint-wetting impairment substances

Limit switch boxes SRBC, electromechanical and magnetic reed

63

Data sheet



With DARQ-K-X1-A1-F05-30-R1

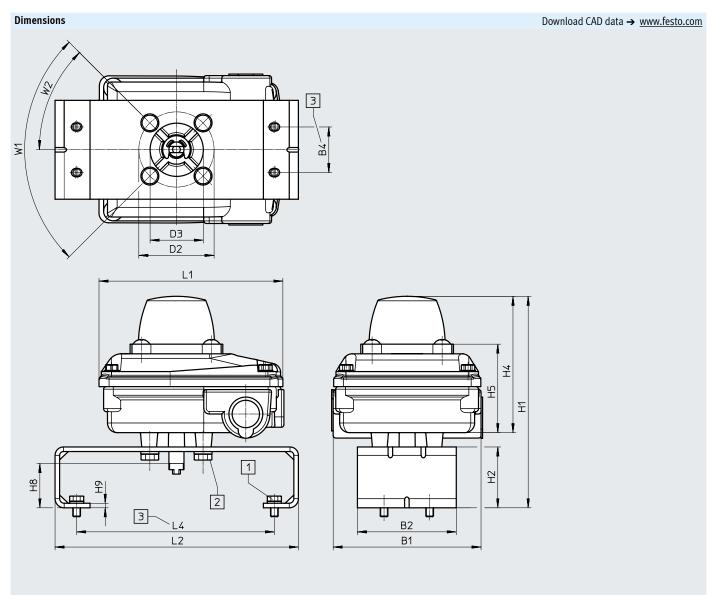
20

30

2

Limit switch boxes SRBC, electromechanical and magnetic reed

Data sheet



[1] Screw DIN 933 M5x8

[2] Screw DIN 933 M6x10

[3] Flange hole pattern F05 to ISO 5211

SRBC	B1	B2	B4	D2 Ø	D3 Ø	H1	H2 +0.5	H4
With DARQ-K-X1-A2-F05-30-R1	98	65	30	50	35	139	40	90
SRBC	H5	H8	Н9	L1	L2	L4	W1	W2
With DARQ-K-X1-A2-F05-30-R1	58.2	30	3	120	160	130	90°	45°

★ Core Range

Ordering data					
	Brief description	Dimensions of mounting adapter [mm]	Weight [g]	Part no.	Туре
	Limit switch box including pre-assembled mounting adapter, cable connector and blanking plug included in the scope of delivery	30x80, H: 20	800	★ 3482805	SRBC-CA3-YR90-MW-22A-1W-C2P20

Ordering data

Brief description	Dimensions of mounting adapter [mm]	Weight [g]	Part no.	Туре
Limit switch box including pre-assembled mounting adapter, cable connector and blanking plug included in the scope of delivery	30x80, H: 20	800	3482811	SRBC-CA3-YR90-R-2A-1W-C2P20

Limit switch boxes SRBC, inductive

Data sheet

- Inductive measuring principle
- Switching outputs PNP, NPN, 2-wire DC, NAMUR
- Pre-assembled mounting adapter 80x30 mm height 20 mm
- Cable connector and blanking plug included in the scope of delivery



General technical data						
ype SRBC		-1-P	-1-N	-1-ZU	-20N	-20NEX6
Setting range for angular detection	[°]	0 90				
Position indicator		Yellow/red				
lousing colour		Grey				
Connection for positioner and position		VDI/VDE 3845 size AA 1				
ensor conforms to standard						
Nounting position		Any	·	·		
ype of mounting	-	On flange to ISO 5211	÷	·		
		With mounting bracket		·		
ype SRBC		-1-P	-1-N	-1-ZU	-20N	-20NEX6
//			-1-N	-1-20	-20N	-20NEX6
Measuring principle		Inductive				
Switching output		PNP	NPN	Contactless, 2-wire	NAMUR	
Switching element function	- TH 1	N/O			N/C	
Max. switching frequency	[Hz]	1000		2000		
Operating voltage range	[V DC]	10 30		5 60	8.2	
Max. input voltage Ui	[V]	-				16
Max. output current DC	[mA]	100			3	
/oltage drop	[V]	≤ 3		≤ 4	-	
lo-load supply current	[mA]	≤ 15		-		
Residual current	[mA]	0 0.5		0 1	-	
Ainimum load current	[mA]	-		4	-	
ffective internal inductance Li	[µH]	-				100
ffective inner capacitance Ci	[nF]	-				100
Max. input parameters for intrinsically		-				See IECEx certificate
afe circuit ¹⁾		-				See ATEX certificate
Certificate issuing authority						FTZU 17 ATEX 0105

 Reverse polarity protection
 For all electrical connections

 Short circuit current rating
 Pulsed

1) Additional information: www.festo.com/catalogue/... \rightarrow Support/Downloads.

Electromechanics

Type SRBC		-1-P	-1-N	-1-ZU	-20N	-20NEX6	
Cable connector		M20x1.5					
Permissible cable diameter	[mm]	5 13				6 12	
Electrical connection		10-pin					
		Screw terminal					
Nominal conductor cross section that can	[mm ²]	0.25 2.5					
be connected							
Material							
Cable connector	PA						
Blanking plug		PA					

-

GYJ20.1409X IECEx FTZU 17.0017X

Operating and environmental conditions

Type SRBC		-1-P	-1-N	-1-ZU	-20N	-20NEX6		
Ambient temperature	[°C]	-20 +70		-20 +80				
Storage temperature	[°C]	-20 +50		Ļ				
Degree of protection		IP67						
		NEMA 4/4X						
Shock resistance		Shock test with	severity level 2 to FN 942	2017-5 and EN 60068-2-27	7			
Vibration resistance		Transport appl	ication test with severity l	evel 2 to FN 942017-4 and	EN 60068-2-6			
Pollution degree		3						
CE marking (see declaration of		To EU EMC Dire	ctive ²⁾					
conformity) ¹⁾		To EU RoHS Dir	ective					
		-				To EU Explosion Protec-		
						tion Directive (ATEX)		
Certification		c CSA us (OL)				-		
		RCM						
KC mark		KC EMC						
ATEX category for gas		-				II 1G		
ATEX category for dust		-				II 1D		
Type of ignition protection for gas		-				Ex ia IIC T6/T5 Ga		
Type of ignition protection for dust		-				Ex ia IIIC Txx°C Da		
Explosion-proof ambient temperature		-	See IECEx certificate					
		-				See ATEX certificate		
Explosion protection certification outside E	U	-	EPL Da (CN)					
		-	EPL Da (IEC-Ex)					
		-	EPL Ga (CN)					
		-	-					
Safety Integrity Level (SIL)		SIL 2						

1) Additional information: www.festo.com/catalogue/... → Support/Downloads.

2) For information about the area of use, see the EC declaration of conformity at: www.festo.com/catalogue/... -> Support/Downloads.

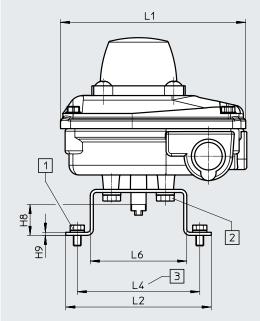
If the devices are subject to usage restrictions in residential, commercial or light-industrial environments, further measures for the reduction of the emitted interference may be necessary.

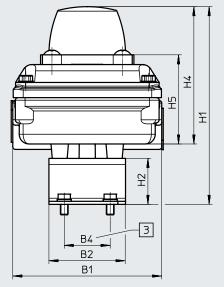
Materials							
Housing	Die-cast aluminium						
Cover cap	PC						
Mounting bracket	High-alloy stainless steel						
Shaft							
Circlip							
Disc							
Screws							
Seals	NBR						
Pointer	PC						
Note on materials	RoHS-compliant						
	Contains paint-wetting impairment substances						

Limit switch boxes SRBC, inductive

Data sheet

Dimensions





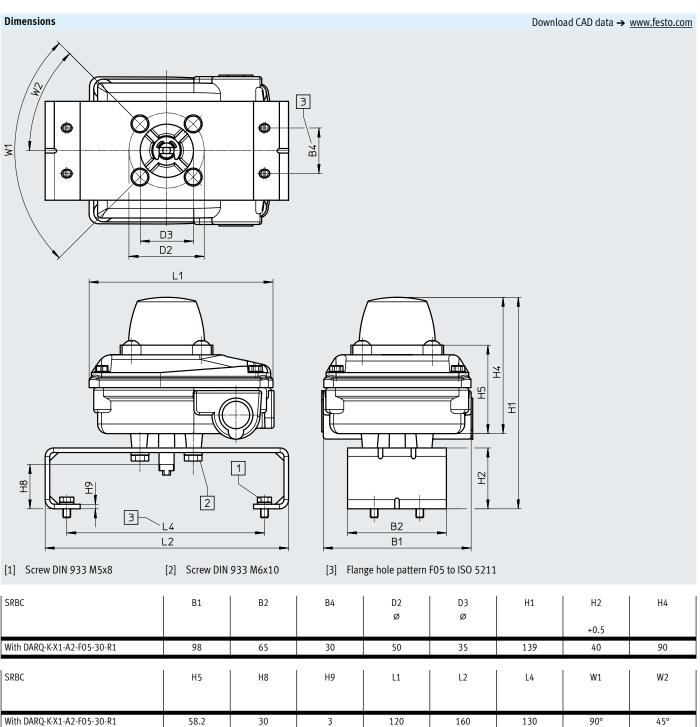
[1] Screw DIN 933 M5x8

[2] Screw DIN 933 M6x10

[3] Flange hole pattern F05 to ISO 5211

SRBC	B1	B2	E	34	D2 Ø	D3 Ø	H1	H2 +0.5	H4
With DARQ-K-X1-A1-F05-20-R1 With DARQ-K-X1-A1-F05-30-R1	98	50		80	50	30	129 139	30 40	90
SRBC	H5	H8	H9	L1	L2	L4	L6	W1	W2
With DARQ-K-X1-A1-F05-20-R1 With DARQ-K-X1-A1-F05-30-R1	58.2	20 30	2	120	95	80	63	90°	45°

Download CAD data \rightarrow <u>www.festo.com</u>



Limit switch boxes SRBC, inductive

Data sheet

★ Core Range

Ordering data					
	Brief description	Dimensions of mounting adapter [mm]	Weight [g]	Part no.	Туре
	Limit switch box including pre-assembled mounting adapter, cable connector and blanking plug included in the scope of delivery	30x80, H: 20	800	 ★ 3482807 ★ 3482808 	SRBC-CA3-YR90-N-20N-ZC-C2P20-EX6 SRBC-CA3-YR90-N-1-P-C2P20

Ordering data

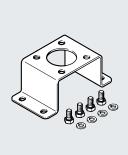
	Brief description	Dimensions of mounting adapter [mm]	Weight [g]	Part no.	Туре
A A A A A A A A A A A A A A A A A A A	Limit switch box including pre-assembled mounting adapter, cable connector and blanking plug included in the scope of delivery	30x80, H: 20	800	3482806 3482809 3482810	SRBC-CA3-YR90-N-20N-ZC-C2P20 SRBC-CA3-YR90-N-1-N-C2P20 SRBC-CA3-YR90-N-1-ZU-C2P20

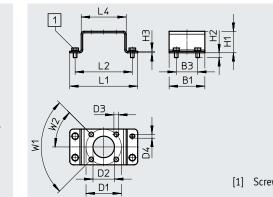
Limit switch boxes SRBC

Accessories

Mounting adapter DARQ-K-X1-A1-...

- Mounting adapter for mounting on standard actuators to VDI/VDE 3845
- Size 30x80, height 20 or 30x80, height 30
- Retaining screws included in the scope of delivery
- Material: High-alloy stainless steel
- Contains paint-wetting impairment substances, RoHS-compliant



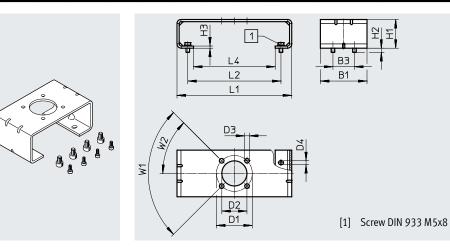


[1] Screw DIN 933 M5x8

Dimens	Dimensions and ordering data															
B1	B3	D1	D2	D3	D4	H1	H2	НЗ	L1	L2	L4	W1	W2	Weight	Part no.	Туре
		ø	ø	ø	ø											
						+0.5								[g]		
50	30	50	30	6.5	5.5	30	6.8	2	95	80	63	90°	45°	350	3636269	DARQ-K-X1-A1-F05-20-R1
						40								380	3636270	DARQ-K-X1-A1-F05-30-R1

Mounting adapter DARQ-K-X1-A2-...

- Mounting adapter for mounting on standard actuators to VDI/VDE 3845
- Size 30x130, height 30
- Retaining screws included in the scope of delivery
- Material: High-alloy stainless steel
- Contains paint-wetting impairment substances, RoHS-compliant



Dimensions and ordering data H2 W1 W2 Weight Part no. B1 B3 D1 D2 D3 D4 H1 H3 L1 L2 L4 Туре ø ø Ø ø +0.5 [g] 160 90° 460 3886114 DARQ-K-X1-A2-F05-30-R1 65 30 50 35 6.5 5.4 40 5.8 130 114 45° 3

Ordering data										
	Description	Material	Colour	Part no.	Туре					
Cable connector NETC	Cable connector NETC									
	M20x1.5	Metal	Metal	568279	NETC-M-M20-KA					
	M20x1.5	Polymer	Black	4464895	NETC-P-M20					
	M20x1.5	Polymer	Blue	4197362	NETC-P-M20-EX4					

Ordering data

	Electrical connection	Cable length [m]	Protective circuit	Part no.	Туре						
Connecting cables NEBV for va	Connecting cables NEBV for valve connection for limit switch box with terminal rail connection										
	Angled socket, plug pattern type A,	0.6	Yes	3679776	NEBV-A1W3F-P-K-0.6-N-LE3						
(The second sec	EN 175301-803		No	3579466	NEBV-A1W3-K-0.6-N-LE3						
	Angled socket, plug pattern type B,	0.6	Yes	3679778	NEBV-B2W3F-P-K-0.6-N-LE3						
	to industry standard 11 mm		No	3579468	NEBV-B2W3-K-0.6-N-LE3						